
Backwards Forwards Drawing Exercise

By Paula Briggs



"Backwards forwards" sketching is a simple activity that helps develop two key skills:

- It helps develop understanding and knowledge of subject matter through slow, careful observation.
- It helps match speed of looking with speed of drawing, and therefore helps develop hand and eye coordination.

This post describes how to facilitate the backwards, forwards drawing exercise. The video below is for members only.

	Please	log	in	here	to	access	full	content.
Username								
Password								

Login 🛛 Remember me					
Forgot Password					

To access all content, I would like to join as...

An Individual



Creative practitioners, educators, teachers, parents, learners… <u>From £3.50</u>

An Organisation...




Schools, Colleges, Arts Organisations: Single and Multi-Users From £42

AccessArt is a UK Charity and we believe everyone has the right to be creative. AccessArt provides inspiration to help us all reach our creative potential.

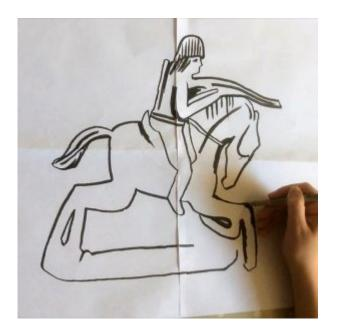
You May Also Like...

Pathway: Exploring the world though mono print



<u>This is featured in the 'Exploring The</u> <u>World Through Mono print' pathway</u>

Drawing Large



Drawing small

