Drawing Inspired by Elements: Making Structure

<u>Drawing Inspired by Elements</u> consists of four drawing exercises which are designed to help you to look again at some of our most elemental drawing materials and find inspiration in the elemental qualities of earth, water, and fire.

In contrast to the potential chaos of drawing moving water, in this exercise you are going to first build a structure, which you then draw. Just as you built your knowledge by observing the moving water before you began to draw, in this assignment you are going to build your knowledge of the structure by taking an active part in making it, before you put that knowledge to good use when you make your drawing.



Continuous Line Drawing of a Structure

	Please log in here to access full content.
Username	
Password	
	Login ⋈ Remember me
	<u>Forgot Password</u>

To access all content, I would like to join as...

An Individual



Creative practitioners, educators, teachers, parents, learners...

From £3.50

An Organisation...



Schools, Colleges, Arts Organisations: Single and Multi-Users From £42

AccessArt is a UK Charity and we believe everyone has the right to be creative. AccessArt provides inspiration to help us all reach our creative potential.

You May Also Like...


Nests: With Dry and Wet Material



Building Nests



Developing a Drawing Through Exploration of Drawing Media



Drawing Inspired by Elements: Drawing Moving Water

You May Also Like...

drawing pouring water



Our River — a Communal Drawing



Painting a storm



Drawing Inspired by Elements: Drawing Fire

You May Also Like...

Drawing flames



Candlelit Still Life



Lightbulb Art



Drawing Inspired by Elements: Hands Moving Charcoal Dust

You May Also Like...

Introduction to Charcoal



charcoal cave



Expressive Charcoal Collage: Coal Mines



Making a Blind Contour Drawing

Drawings with Mass: Potatoes, Playmobil and Henry Moore

Inspired by drawings by Henry Moore — making weighty drawings with ink, wax and graphite

Drawing Feathers: Perfect for Mark Making

How to Draw Feathers inspired by John Ruskin's Peacock Feather. Beautiful sketches resulting from an appropriate warm-up exercise and combinations of drawing materials. Suitable for all ages.

Making a Shy Drawing - Drawing Exercises for Beginners

Find out what a "shy drawing" is and how it can help you focus. These exercises and suggestions provide a focus which enables pupils and teachers to explore different aspects of making a drawing, including sound, action and intention. Full AccessArt Members Only

Drawing Speed

Introduction to Composition in Drawing

Illustrator Yumi Okudo shares an exercise which can help students explore concepts of scale and composition. <u>Full AccessArt Members Only</u>

Sketchbook Warm-Up by Jo Blaker

An ice breaker sketchbook exercise shared by Jo Blaker – perfect for use in school. Full AccessArt Members Only

Sketchbook Journal Ideas

Three artists share their ideas about taking sketchbooks on journeys.

Turning Paper into Fur -


Creative Drawing Prompts


See This Resource Used In Schools...













You May Also Like...

Pathway: Making Birds



Featured in the 'Making Birds' pathway

Gentle Eye Drawings - A Creative Drawing Exercise

Only

Shy Drawing, Loud Drawing PDF Download

Think creatively about how you make a drawing. <u>Full AccessArt</u> <u>Members Only</u>

Draw PDF Download

AccessArt's most popular PDF download! Creative and accessible drawing ideas for all ages, all abilities. Full AccessArt Members Only