One Line Street Scene: A Visualisation Warm Up Drawing exercise


Warm Up Drawing Exercise By Paula Briggs.


This warm-up was used to precede a workshop which introduced the idea of perspective to children aged 6 to 10. I wanted a warm-up which would relax the children (I knew the idea of perspective covered later in the session would be tricky for some children), would get them to start thinking about architectural shapes and structures, and give them space to enjoy adding detail - something children of this age seem to really enjoy.


I gave the children strips of paper (about 12 cm tall and 60 cm long) and asked them to work landscape. I asked them to make a drawing consisting of a single line, which starts at the left hand side of the page, and finishes at the right hand side. The subject matter was to be a street scene, which I helped them visualise by talking them through the buildings/objects that they would meet. The results were beautiful and the children enjoyed their journey!


Please forgive quality of the video (taken by a six year old)

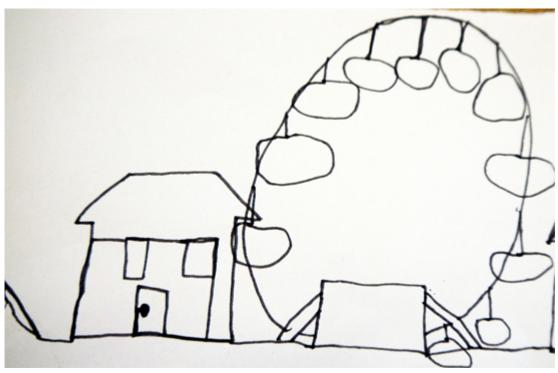








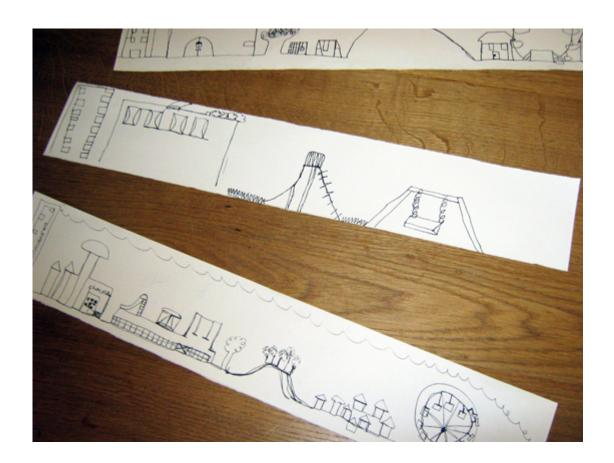














Look Up, Not Down - Portrait Drawing Exercises

You May Also Like...

Visual Arts Planning Collections: Portraits



Making a Blind Contour Drawing



Inspired by Henri Matisse



Finger Palette Portraits -Fingerprint Drawing

Using marks made bu fingers to make portraits. <u>Full AccessArt</u> <u>Members Only</u>

Drawing Cartoon Characters — A School Full of Characters!

You May Also Like...

Visual Arts Planning Collections: Portraits



DRAWING FROM LIFE & MAKING CARTOON CHARACTERS




Drawing cartoon animals



Turning Paper into Fur - Creative Drawing Prompts


See This Resource Used In Schools...













You May Also Like...

Pathway: Making Birds



Featured in the 'Making Birds' pathway

Drawing Like a Caveman -Handprint Art

Life Drawing for Children (and acting up a bit!)

Children loved this workshop in which we used props to encourage children to draw each other. Full AccessArt Members Only

Drawing Cartoon Animals

Gentle Eye Drawings — A Creative Drawing Exercise

0nly

Squiggle Drawings & Autumn Floor Drawings

You May Also Like...

Pathway: Explore and Draw



Featured in the 'Explore and Draw' Pathway

Talking Points: Artists as Collectors and explorers



Talking Points: What is Composition?



Shy Drawing, Loud Drawing PDF Download

Think creatively about how you make a drawing. <u>Full AccessArt</u> <u>Members Only</u>

Draw PDF Download

AccessArt's most popular PDF download! Creative and accessible drawing ideas for all ages, all abilities. Full AccessArt Members Only