Iridescent Insects

By Alison Dunne.

In this resource, spanning six one-hour sessions, teacher Alison Dunne talks through a drawing and embossing project, inspired by insects and the Mexican tin folk art known as 'Hojalata.' Pupils explore observational drawing, colour mixing, texture and embossing with a focus on early scientific artists and explorers such as Maria Sibylla Merian, and contemporary artists such as Rosalind Monks. This project took place with a Key Stage 2 class, but it could easily be adapted to other ages.



	Please log in here to access full content.
Username	
Password	
	Login ⋈ Remember me
	<u>Forgot Password</u>

To access all content, I would like to join as...

An Individual



Creative practitioners, educators, teachers, parents, learners...

From £3.50

An Organisation...



Schools, Colleges, Arts Organisations: Single and Multi-Users From £42

AccessArt is a UK Charity and we believe everyone has the right to be creative. AccessArt provides inspiration to help us all reach our creative potential.

You May Also Like...

Drawing Minibeasts



Minibeast Mural



Flora and Fauna Pathway



"Acts of Kindness" Workshop

Giant Jewellery: Multimedia Response to Yayoi Kusama

Adapting AccessArt: From 2D to 3D

You May Also Like

Manipulating Paper: Turning 2D into 3D



Making Prompt cards




playful making pathway



ASTRONAUT PAPER BODY CASTS



Turkish map fold



Adapting AccessArt: Playful Making Inspired by Nnena Kalu



Adapting AccessArt: Egypt in

Ink

See This Resource Used In Schools...



















You May Also Like...

Graphite



ink



Graphic inky still life



Ice Worlds

You May Also Like...

Pathway: Using Art To Explore Global Issues



This resource is features in the 'Using Art To Explore Global Issues' pathway

Drawing Source material: ice



Talking Points: Drawn To Antarctica



Mini world Lightboxes



Magic Caring Box


Mobile Construction Methods

You May Also Like...

Pathway: Explore Sculpture Through Making a Mobile



Heavy/Light Mobile — Drawing and Making



Coat-hanger Shells



Adapting AccessArt: Playful Making Inspired by Nnena Kalu

You May Also Like

Roots to shoots



Prompt cards for making



coat-hanger shells



Adapting AccessArt: Making Birds Pathway for Pupils With Special Educational Needs

You May Also Like...

Pathway: Making Birds



Flying Minpin Birds



Visual Arts Planning: Birds




Alternative Fashion

You Might Also Like...

2d and 3d Fashion Designs using Painted Paper



Barbie and Ken Transformation



Puppets Inspired by Historical Paintings



Modelling Monsters

You May Also Like

fruit and veg head



clay pens



articulated beasts



Exploring Macbeth Through Art: Witch's Capes

Design Through Making

Experimental Mark Making Tools

See This Resource Used In Schools...







You May Also Like...

Pathway: Expressive Painting



This is featured in the 'Expressive Painting' pathway

A Visual Poetry Zine with Monotype

Use monoprint, paint and collage to create zines inspired by poetry.

Paint Your Corner Shop

See This Resource Used in Schools...







You May Also Like...

Pathway: Festival Feasts



This is featured in the 'Festival Feasts' pathway

Talking Points: Claes Oldenburg



Talking Points: Nicole Dyer



Talking Points: Lucia Hierro



Drawing source material: Food



Charcoal Cave

See This Resource Used In Schools...











You May Also Like...

Pathway: Gestural Drawing with charcoal



This is featured in the 'Gestural Drawing with Charcoal' pathway

Talking points: Edgar degas



Talking Points: What is Chiaroscuro?



Talking Points: Cave Art



Session Recording: exploring Charcoal



Basic and Budget Friendly Art Materials for Primary Schools

Make First