
Intuitive Art- Freedom to Paint by Natasha Day

A **40 Artist Educator** Resource: Be Inspired by Natasha Day



Intuitive Art - Freedom to Paint

Painter Natasha Day shares her workshop for life learners called "Intuitive Art-Freedom to Paint" using intuition to explore paint and making marks on canvas.

This project was shared with AccessArt as part of the <u>40</u> <u>Artist Educator Project</u>, funded by Arts Council England, aiming to highlight and celebrate artist-led teaching and facilitation.

Intuitive Art- Freedom to Paint by Natasha Day

You're keen to paint and get creative but you're scared! Scared of doing it "wrong", scared of it looking "wrong", scared of confirming to yourself your deepest fear; that you are no good at "it"!

Natasha's approach focuses on disengaging the 'logical' technical side of the brain (left side) and move towards working with intuition and the creative right side (right brain).

	Please log in here to access full content.
Username	
Password	
	Login 🛛 Remember me
	Forgot Password

To access all content, I would like to

join as…

An Individual



Creative practitioners, educators, teachers, parents, learners... From <u>f3.50</u>

An Organisation...



Schools, Colleges, Arts Organisations: Single and Multi-Users From £42

AccessArt is a UK Charity and we believe everyone has the right to be creative. AccessArt provides inspiration to help us all reach our creative potential.

Quick Clay Figurative Sketches

See This Resource Used In Schools…





You May Also Like...

Pathway: The Art of Display



<u>This is featured in the 'The Art of</u> <u>Display' pathway</u>

talking points: What is a plinth



talking points: Thomas J Price



Layers in the Landscape by Emma Davies

You May Also Like....

Visual Arts Planning Collections: Cardboard and paper



concertina landscapes



diary of a sculptural sketchbook



Making Big Monotypes with Sheila Ceccarelli

Working WITH and IN the Landscape by Frances Hatch

See This Resource Used In Schools…









You May Also Like...

Pathway: using natural materials to make images



<u>This is featured in the 'Using Natural</u> <u>Materials to Make Images' pathway</u>

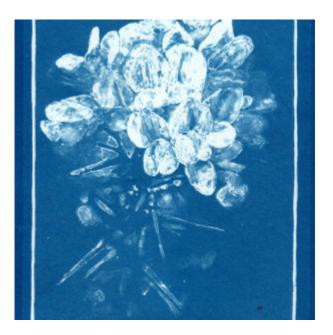
Talking Points: Frances Hatch



Talking Points: Anna Atkins



Talking Points: What is a cyanotype



Talking Points: Artists as explorers and collectors




Sketchbooks: Drawing Someone

Drawing Something

From Drawing to Collage to Casting – Mural Design with Primary Schools

See This Resource Used In Schools…





1 3 ×. Contraction of the second TER 6 8 14-1 8 同 1 . 20.8) 25 > -X, Kei 1 7 ×.



Newspaper Heads by Sharon Gale

Responding to Place by Claire Louise Mather

Emma Copley – Painting a

Still Life and Seeing Colour

Cut Paper Collage Still Life

See This Resource Used In Schools…

































You May Also Like...

Pathway: Exploring Still Life



<u>This is featured in the 'Explore Still</u> <u>Life' pathway</u>

Talking Points: Paul Cezanne



talking points: Contemporary still life



talking points: Flemish and Dutch Still Life Painters



Drypoint Etching

You May Also Like...

Visual Arts Planning Collections: Portraits



kitchen lithography



video enabled printmaking resources



Creating and Drawing an Art Installation

How to Cast – Simple, Two Piece Casting Using Clay & Plaster Nest

See This Resource Used in Schools...














You May Also Like...

Pathway: Sculpture, Structure, Inventiveness & determination



<u>This is featured in the 'Sculpture,</u> <u>Structure, Inventiveness & Determination'</u> <u>pathway</u> Talking Points: What can we learn from birds



Drawing source material: nests



Drawing Hands

You May Also Like...

Pathway: Exploring Form Through Drawing

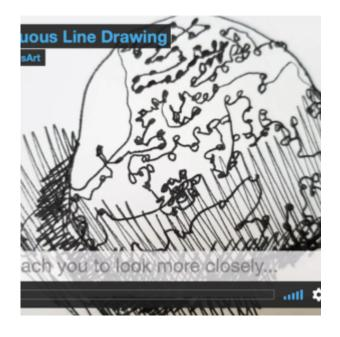


<u>This is featured in the 'Exploring Form</u> <u>Through Drawing' pathway</u>

Drawing Like a Caveman - Handprint Art



Continuous Line Drawings



Painting the Savannah by Chloe Williams

Rosemary Cronin: Memory Mining and Drawing on Dreams

Working Collaboratively in School: Cell Design by Karen Wicks

Making a Monogram