### Adapting AccessArt: Pattern and Colour

#### **By Yu-Ching Chiu**

In this resource, artist and artist educator Yu-Ching Chiu shares her adaptation of the <u>Collecting Colour</u> resource from the <u>Exciting Colour</u> series, to give her pupils the opportunity to learn about colour, composition and explore the screenprinting technique. Yu-Ching works across pre-university Foundation level, however, her adaptations could be translated across a variety of ages.

<u>Join AccessArt</u> to access the full resource.



	Please log in here to access full content.
Username	
Password	
	Login 🛛 Remember me
	Forgot Password

To access all content, I would like to join as...

### An Individual



Creative practitioners, educators, teachers, parents, learners… From £3.50

### An Organisation...



Schools, Colleges, Arts Organisations: Single and Multi-Users From £42

AccessArt is a UK Charity and we believe everyone has the right to be creative. AccessArt provides inspiration to help us all reach our creative potential.

### You May Also Like...

#### Screenprinting in the classrom



#### SCREENPRINTING USING OVERLAID PATTERN



exciting colour



Creating Repeat Patterns With Rachel Parker



### An Introduction to Gel Plate

# Printing

Our Creative Community: Preparing Screens

Our Creative Community: Inspired by Nigel Hoyle

Adapting AccessArt: Monoprint and Painting: The Great Fire of London

See This Resource Used In Schools










### You May Also Like

7 & 8 Year Olds Explore MonoPrinting & Oil Painting



Monoprinting with Oil Pastel and Carbon Copy Paper




# Cloth, Paint, Print: Inspired by Natural Objects

### You May Also Like

Making Painted & Sewn Landscapes




Monoprinting with Oil Pastel and Carbon Copy Paper



### Artist Studio Series: Sherrie

# Leigh Jones

### **Printing with String**



# You May Also Like...

Repeat Pattern Printing Roller



### Modroc Plasterboard



# Artist Studio Series: Scarlett Rebecca

### **Autumn Floor Textiles**





Collaging with Wax Crayon Rubbings





### See This Resource Used In Schools





# You May Also Like...

### Transforming Objects




### Autumn Floor Textiles



### Imaginary landscapes




# Repeat Pattern Printing Roller



### You May Also Like...

#### **Printing with string**



### Explore 3 different methods of printing with string

#### Modroc Plasterboard



<u>Mold modroc over found materials to</u> <u>create textured plasterboards</u>

# A Visual Poetry Zine with Monotype

Use monoprint, paint and collage to create zines inspired by poetry.

# Print Foam – Making Relief Prints: Incised & Additive

# See This Resource Used In Schools…





# You May Also Like....

Pathway: Simple Printmaking




### <u>Featured in the 'Simple Printmaking'</u> <u>pathway</u>

### Trace Monotype

### You May Also Like...

Pathway: Exploring the world though mono print



<u>This is featured in the 'Exploring The</u> <u>World Through Mono print' pathway</u>

### Talking Points: Xgaoc'o Xare



Video enabled monoprint resources



# Light-field Monotype

# Light-field Monotype with Acrylic Paint

Dark-Field Monotype: Masking

# Dark-field Monotype

Screen Printing In The Classroom

See the Pathway Used in Schools...





### You May Also Like...

### Pathway: working with shape and colour



<u>This is featured in the 'Working with</u> <u>Shape and Colour' pathway</u>

### Pathway: Print & Activism



<u>This is featured in the 'Print &</u> <u>Activism' pathway</u>

Talking Points: What is a Screenprint?

