
#### Collage Streets

#### By <u>Jan Miller</u>

Jan Miller is an Art and Design Technology teacher and magazine editor with 25 years' experience. In this resource, Jan demonstrates the process of using collage imaginatively in two ways to create individual pieces, that can be joined together to form a collaborative piece.



	Please	log	in	here	to	access	full	content.
Username								
Password								

Login ⋈ Remember me
<u>Forgot Password</u>

## To access all content, I would like to join as...

#### An Individual



Creative practitioners, educators, teachers, parents, learners...

From £3.50

#### An Organisation...



Schools, Colleges, Arts Organisations: Single and Multi-Users From £42

AccessArt is a UK Charity and we believe everyone has the right to be creative. AccessArt provides inspiration to help us all reach our creative potential.

## What We Like About This Resource....


"This project provides a real opportunity for children to engage with a range of different processes to produce truly individual final results. Jan Miller is an experienced teacher and connects her projects well with learning outcomes. In this case, children are encouraged to have a loose approach and to make their own creative decisions — which is such a valuable part of any child (or adults!) creative education". — Rachel, AccessArt

### You Might Also Like....

#### **Painted Houses**



One Line Street



Responding to Place



## Graphite Sketches of Artist Retreats


## You May Also Like...

Pathway: Mixed Media Land and city scapes



This is featured in the 'Mixed Media Land and City Scapes' pathway

Talking Points: Vanessa Gardiner



#### Talking Points: The Shoreditch Sketcher



**Talking Points: Kittie Jones** 



Water and Rock: Teenagers

# explore building drawings with graphite and modroc

Teenagers look at pieces of chalk and flint and explore the physicality of rocks and geological processes with graphite and plaster.

## Illustrating Jabberwocky'

'The

In this resource, AccessArt contributor Eleanor Somerset, illustrates how she worked with a group of 7-10 year old pupils and another of 10-15 year old budding artists, at the Little Art Studio in Sheffield, on a series of workshops to illustrate Lewis Caroll's The Jabberwocky.

# Painting the Storm, at Bourn Primary Academy

#### Nest

# See This Resource Used in Schools...














## You May Also Like...

Pathway: Sculpture, Structure, Inventiveness & determination



This is featured in the 'Sculpture, Structure, Inventiveness & Determination' pathway

## Talking Points: What can we learn from birds



**Drawing source material: nests** 



# Watercolour Washes Inspired by the Tapestries of Henry Moore

Introducing children to working with a restricted palette of watercolours.

# Drawing Cloth with Water Soluble Graphite

Exploring how water soluble graphite can be used to create tonal contrast and to portray soft texture, shape and form. Full AccessArt Members Only

# Developing a Drawing Through Exploration of Drawing Media

How we can encourage children to develop their drawing approach through offering a variety of media and encouraging reflection. Full AccessArt Members Only

## Drawing Water!