Making Papier-Mache Marionette Puppets Inspired by Characters in a Historical Painting

Year three children make marionette puppets to tell the story illustrated in of "Penelope with the Suitors" by Pintoricchio in 1509 with their teacher Jan Miller.

Pop-Up Puppets Inspired by a Historical Painting

Year three children design and make pop-up puppets inspired by the story in the painting "Penelope with the Suitors," by Pintoricchio (1509), working with their teacher Jan Miller.

Drawing with Scissors: Screen Printing Workshop in 3 Stages, Inspired by Matisse

A Year of Art Lessons with Year 3 - Introduction

Painting a Bluebell Forest in Cyan, Magenta and Process Yellow on a Large Scale

IIn this project young teenagers were given the opportunity to paint on a larger scale; to explore working big whilst immersing themselves in colour. We were all inspired by the spring!

Students transformed the room into a bluebell forest in cyan, magenta and process yellow Scolaquip acrylic paint. By Sheila Ceccarelli

Withy Butterflies

Art educator Anne-Louise Quinton shares a workshop for making a flock of large, withy butterflies, creating a colourful and dramatic artwork.

Inspired by Edgar Degas:
Printmaking, Drawing &
Sculpture at the Fitzwilliam
Museum Cambridge with
AccessArt

Making Sculpture Inspired by Degas

This resource explores sculpture by French artist Edgar Degas (1834-1917) and shows how hands-on sculptural processes can be facilitated in a classroom. This resource was created in collaboration with AccessArt and the Fitzwilliam Museum, Cambridge.

How to Make Beautiful, Liquid Drawings Inspired by Degas

This resource looks at drawings by the French artist, Edgar Degas (1834-1917), and how to enable the production of beautiful, 'inky drawings' in the classroom. This resource was created in collaboration with AccessArt and the Fitzwilliam Museum, Cambridge.

Midi Art

AccessArt Young Artist Alex Tunstall shares how he explored midi art as part of a more open-ended exploration of developing his skills in Logic Pro X to compose music for animations for the #BeACreativeProducer Project.

Making Monotypes Inspired by Degas

This resource shares how Edgar Degas made his 'inky drawings,' or monotypes, and how the process of mono-printing can be further explored in the classroom — In collaboration with the Fitzwilliam Museum, Cambridge

Colour Wheel for Infants and Juniors

In this post, artist educator Rosie James, shows her openended and experiential approach to introducing the colour wheel to primary aged children throughout the key stages.

Primal Painting

You May Also Like...

Pathway: using natural materials to make images



This is featured in the 'Using Natural Materials to Make Images' pathway

Talking Points: Frances Hatch



Talking Points: Anna Atkins



Talking Points: What is a cyanotype



Talking Points: Cave Art



Working In and with the landscape



Sculpture from Sculpture

Inspired by sculptures by Henry Moore, Barbara Hepworth and Jacob Epstein and looking at 'inside' and 'outside' shapes, students created their own constructions with help of artist Anne-Louise Quinton.


An Exploration of Artwork by Shepard Fairey

Screen Printing with Screen Mesh: Screen Printing Hack

Find Your Message (To The World)

You May Also Like...

Pathway: Print & Activism



This is featured in the 'Print & Activism' pathway

Talking Points: Luba Lukova



Talking Points: Faith Ringgold



Talking Points: Kate DeCiccio



Talking Points: Shepard Fairey



Shepard Fairey, Propaganda Art, Screen Printing &

Teenagers! Collection Page


Teenagers Make Propaganda Art Inspired by Shepard Fairey

See This Resource Used In Schools...



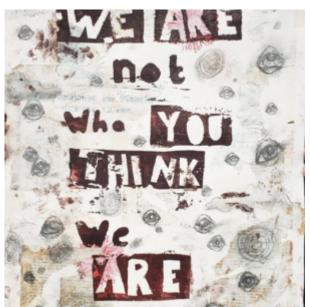



































You May Also Like...

Pathway: Print & Activism



This is featured in the 'Print & Activism' pathway

Talking Points: Luba Lukova



Talking Points: Faith Ringgold



Talking Points: Kate DeCiccio



Talking Points: Shepard Fairey



Screen Prints Inspired by Shepard Fairey