Sensory Sculpture inspired by Barbara Hepworth

By Alison Dunne.

In this resource of six one-hour-long sessions, teacher Alison Dunne talks through a 6-week/half-term project inspired by the work of sculptor Barbara Hepworth. The project invites children to think deeply about the sensory and tactile nature of making sculpture, and how we can use natural forms and materials to explore this type of making. This activity is broken down into 3 stages explored over 6 weeks, starting with research, followed by exploratory drawing and then making, using a range of materials and structural elements.



	Please log in here to access full content.
Username	
Password	
	Login ⊠ Remember me
	<u>Forgot Password</u>

To access all content, I would like to join as...

An Individual



Creative practitioners, educators, teachers, parents, learners...

From £3.50

An Organisation...



Schools, Colleges, Arts Organisations: Single and Multi-Users From £42

AccessArt is a UK Charity and we believe everyone has the right to be creative. AccessArt provides inspiration to help us all reach our creative potential.

Collage: Deconstructing, Reconstructing and

Abstracting

What We Like About This Resource...

"I really like how this playful resource helps us to make a creative response inspired by a stimulus, ensuring that the stimulus is only an entry point into an outcome that will look totally different. Exploring the themes of colour, texture and composition through the lens of different artists also helps us see how we can interpret (and re-interpret) colours and materials in a meaningful way. Viewfinders and collage are also great tools for those who experience 'fear of the white page' and will allow learners to make conscious creative decisions as they go." — Tobi, AccessArt

You May Also Like

Adapting AccessArt: Colour and Composition



Cut Paper Collage Still Life



Cooking with collage



Playing With Perspective

You May Also Like...

Other Resources by Joe Gamble



Adapting AccessArt: Colour and Composition



Thoughtful Mark making




Cooking With Collage

You May Also Like...

Redesigning food Packaging



What i ate in a day



Paint Your corner Shop



Creating Repeat Patterns



Adapting AccessArt: Colour

and Composition

You May Also Like

Manipulating Forms in Landscape Painting



Layered Colour Gestural Drawing



Cut Paper Collage Still Life



Adapting AccessArt: From 2D to 3D

You May Also Like

Manipulating Paper: Turning 2D into 3D



Making Prompt cards




playful making pathway



ASTRONAUT PAPER BODY CASTS



Turkish map fold



Adapting AccessArt: Playful Making Inspired by Nnena Kalu




Adapting AccessArt: Pattern

and Colour

You May Also Like...

Screenprinting in the classrom



SCREENPRINTING USING OVERLAID PATTERN



exciting colour



Creating Repeat Patterns With Rachel Parker



Egg Box Gargoyles

You May Also Like....

Visual Arts Planning Collections: Cardboard and paper



Making a Sculptural Modroc Mask



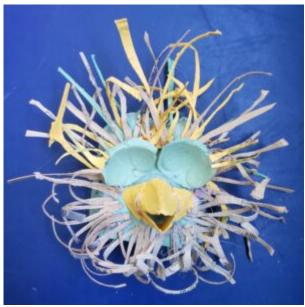
Making a Mask from Sticks and Tissue Paper



See This Resource Used in Schools...









Adapting AccessArt: Egypt in Ink

See This Resource Used In Schools...



















You May Also Like...

Graphite



ink



Graphic inky still life



Ice Worlds

You May Also Like...

Pathway: Using Art To Explore Global Issues



This resource is features in the 'Using Art To Explore Global Issues' pathway

Drawing Source material: ice



Talking Points: Drawn To Antarctica



Mini world Lightboxes



Angry Cat, Calm Cat


Mobile Construction Methods

You May Also Like...


Pathway: Explore Sculpture Through Making a Mobile



Heavy/Light Mobile — Drawing and Making



Coat-hanger Shells



Working in a Studio

You Might Also Like...

Artist Studio Series



Talking Points: Artists as Collectors and Explorers



Explore Contemporary Artists, Designers and Makers



Changing Colour

You Might Also Like...

EXPRESSIVE PAINTING AND COLOUR MIXING



Walking and Drawing



Hedgerow Art




Manipulating Forms

in


Landscape Painting

See How This Resource Is Used in Schools...






















You Might Also Like...

Landscape Painting: Plein Air Painting



Working With and In the Landscape




Painting The Storm



Adapting AccessArt: Woodland Creatures

You May Also Like

Session Recording: Adapting AccessArt



Drawing Fish with Pen, Pencil and Watercolour



the geometry of chickens




Cloth, Paint, Print: Inspired by Natural Objects

You May Also Like

Making Painted & Sewn Landscapes



Monoprinting with Oil Pastel and Carbon Copy Paper




Painted and Sculptural Plant

Pots

You Might Also Like...

Drawing and Making Flowers



Painting on Plaster Inspired by Vincent Van Gogh



Cut Paper Collage Still Life



Working on Black Paper

You Might Also Like...

Drawing Spirals



Thinking Silhouettes



Painting with Poster Paint



Coat-hanger Shells

You Might Also Like...

Drawing and Making Flowers



Painted and Sculptural Plant Pots



Drawing Insects with Wire

