Prop Making for Toys

In this activity aimed at EYFS and SEND, pupils will be given the opportunity to create props for their toys. Pupils will be able to imagine and create a life and environment for their toy, inspired by the original 1970s series of Paddington Bear. This activity promotes the development of skills such as dexterity, hand-eye coordination, creating narratives and nurtures pupils curiosity about the world around them.



	Please log in here to access full content.
Username	
Password	
	Login ⊠ Remember me
	<u>Forgot Password</u>

To access all content, I would like to join as...

An Individual



Creative practitioners, educators, teachers, parents, learners...

From £3.50

An Organisation...



Schools, Colleges, Arts Organisations: Single and Multi-Users From £42

AccessArt is a UK Charity and we believe everyone has the right to be creative. AccessArt provides inspiration to help us all reach our creative potential.

DALER > ROWNEY



You May Also Like...

Creating a book world



Pedagogy in 250 words: Making is hard



World in a matchbox



Top tips for cardboard creations



Explorer's Books: Collecting Colour

DALER > ROWNEY



You May Also Like...

T-Shirt Paintings



In this resource aimed at EYFS and SEND groups, learners will have the opportunity to design and wear their own T-shirt

Autumn Floor Textiles



Use a variety of different materials on
calico as well as use new techniques such
as wax resist

Marbled Hole Punch sketchbooks



<u>Create simple and inexpensive sketchbook</u> <u>made up of old paper</u>

Collaging with Wax Crayon Rubbings





You May Also Like...

Transforming Objects



Autumn Floor Textiles



Imaginary landscapes




Repeat Pattern Printing Roller

DALER > ROWNEY



You May Also Like...

Printing with string



Explore 3 different methods of printing
with string

Modroc Plasterboard



Mold modroc over found materials to create textured plasterboards

Which Artists: Ava Jolliffe

Making Musical Instruments

What We Like About This Resource....

"It's great to see music being explored in this way, and combining it with making creates a really interesting immersive project. This activity would work well as part of an extended project looking at musical instruments around the world and some of the natural materials they are made from." — Rachel, AccessArt

You Might Also Like....

Pathway: Music and art




This is featured in the 'Music and Art' pathway

talking points: wassily Kandinsky




drawing source material: orchestras




A Cheerful Orchestra



Talking Points: Linda BEll



Talking Points: Nnena Kalu



Cupid and Psyche: How a Fifteenth-Century Renaissance

Panel Became the Most Loved Painting in Cambridgeshire

Sheila Ceccarelli tells the story of how Cupid and Psyche, painted by Jacopo Del Sellaio, an Italian Renaissance artist, came to become the most loved painting in Cambridgeshire. Inspire is an exhibition of art made by primary school children and celebrates the creativity of our local schools. It champions the on-going importance of cultural learning and the visual arts for children and young people. A chance also to see Del Sellaio's Cupid and Psyche on display next to the children's work.

To Construct...

You May Also Like...

Talking Points: Linda BEll



Explore how Linda Bell creates sculptures

Talking Points: Nnena Kalu



Explore artist Nnena Kalu

Roseate Spoonbill Mixed Media Project

To Colour....

As part of Sensory Spaces: An Autism Friendly Project, artist, Sarah Evelyn Marsh ran two sessions exploring the theme of colour. What does colour smell like? What does colour feel like?

Sensory Spaces: An Autism-Friendly Project

To Connect



At the beginning of the project it was important to take time getting used to each other, the learning space and the surrounding environment. Below is a list of considerations you may find helpful to use in your own learning spaces. Be aware of the daily sounds, smells and other textures of life in your learning space; a constant humming noise or flickering light may be stressful for a child with autism. Allow time for everyone to feel their way in the space; connections may be made through the use of different senses and body parts.

To Conceal



During the six week project, the group explored different themes and actions, some of these were displayed through learning schemas. In week 2 we experimented with different ways to conceal ourselves and objects; schemas such as enveloping and enclosure were exhibited by the group.

To Colour



Two of the sessions explored the theme of colour. The first was rather abstract, I asked questions such as; What does colour smell like? What does colour feel like?

For a child on the autistic spectrum, a question like this may be confusing, some autistic people think and understand literally. So instead of directing these questions at the children, I answered and speculated on them myself. These abstract questions became vehicles for the workshops documented below.

To Construct




In my final post on the project, I want to reflect on the theme of To Construct... looking at the different ways we constructed during the project. Please remember this is a personal and artistic reflection, based on the ideas I presented and the (emotional and physical) reactions and responses of the children and their families, who inspired changes and the development of the project as we experienced it.

To Conceal....


You May Also Like...

Talking Points: Linda BEll



Explore how Linda Bell creates sculptures

Talking Points: Nnena Kalu



Explore artist Nnena Kalu

To Connect...


You May Also Like...

Talking Points: Linda BEll



Explore how Linda Bell creates sculptures

Talking Points: Nnena Kalu



Explore artist Nnena Kalu

Decorative Eggs

A project based on Ukrainian Pysanky eggs using broken beads.

World in a Matchbox

Children love working on a miniature scale where they can create worlds which they can control and oversee. AccessArt and Mencap have devised the "World in a Box" activity to enable children plenty of creative freedom resulting in fantastic autobiographical artwork.

Making Elastic Band Sketchbooks with Pupils at Philip Southcote School

Play and Placement: Teachers Explore Approaches to Drawing

This was the third and final session in the series, and an opportunity to play with creative mark-making and explore context and placement as an introduction to larger scale drawing and concepts around installation art.

Arts and Minds: Building to the Limit

Arts and Minds: Manipulating Clay with Water

This post shows how to facilitate a sensory session exploring water and clay.

Arts and Minds: Constructing the World with Collage