
Creating Repeat Patterns With Rachel Parker

By Rachel Parker

In this post, surface pattern designer Rachel Parker shows us how we can create seamless repeat patterns using a 'square tile repeat'. This resource will get your students thinking about colours and shapes, and the relationship between these components to create an overall balanced pattern. This activity can be adapted for all age groups and gives a great insight into the creative process of a professional pattern designer.



	Please	log	in	here	to	access	full	content.
Username								
Password								

Login ⋈ Remember me
<u>Forgot Password</u>

To access all content, I would like to join as...

An Individual



Creative practitioners, educators, teachers, parents, learners...

From £3.50

An Organisation...



Schools, Colleges, Arts Organisations: Single and Multi-Users From £42

AccessArt is a UK Charity and we believe everyone has the right to be creative. AccessArt provides inspiration to help us all reach our creative potential.

What We Like About This Resource...

"This is a great activity for really tuning into colour and shape. The process is ultimately quite a refined one (ie making a pattern balanced and

repeated 'correctly') — but there's plenty of scope for exploring pattern in a more experiential way prior to the refinement page. Try one of the recommended resources below to introduce pattern and begin with some open ended activities to build skill and confidence." — Andrea, AccessArt

You Might Also Like...

Pathway: Exploring pattern

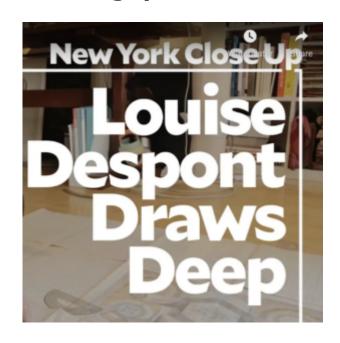


This is featured in the 'Exploring Pattern' pathway

Talking points: Andy Gilmore




talking points: Louise Despont



Inspired by Rachel Parker



Teachers Explore Pattern, Shape and Texture



Block Printing Repeat Patterns

