## Aspire to Create: Inspired by Nature & Empowered by Creativity – Red to Green

By Sheila Ceccarelli for Students and Staff at Red2Green


In autumn 2015, AccessArt was invited to lead a series of practical workshops as part of an **Arts Council, Grants for the Arts** project, *Aspire to Create* which was managed and delivered by **Red2Green**.

Red2Green is a 'Cambridgeshire charity providing services including learning, leisure and work opportunities for adults with a wide range of disabilities.'

Aspire to Create aimed to 'broaden its students' access to creative opportunities.'

During a two week residency, **Sheila Ceccarelli**, from AccessArt, worked with **Aspirations**, a group of adult learners with **Autistic Spectrum Disorders** and staff at Red2Green, on a series of practical workshop sessions, exploring creative processes from drawing and printmaking to sculpture & casting, inspired by nature and culminating in an exhibition.

The *Aspire to Create* project was underpinned by the students' research into a local 19thC amateur naturalist **Leonard Jenyns** and his connection to **Charles Darwin**. Prior to Sheila's visits, learners visited the local church in Swaffham Bulbeck, where Jenyns was the vicar.



Window dedicated to naturalist Leonard Jenyns at St. Mary's, Swaffham Bulbeck - photo by Aspirations learner

Learners had also visited the **Fitzwilliam Museum, Cambridge**, exploring both 20th century and classical art works inspired by nature and the **Sedgwick Museum of Earth Sciences**. A box of skulls was also borrowed from the Cambridge University Museum of Zoology **Loans Boxes** service. Sheila continued themes inspired by nature and natural form and offered students a bespoke opportunity to build up a repertoire of techniques and a portfolio of creative experiences.

The weeks were action packed and sessions were energetic and sometimes chaotic, but one of the most wonderful outcomes, beyond even that of the beautiful and thoughtful work created, was the transformation of the classroom into a studio and the commentary and conversations that happened there.

Sessions were documented and the series of AccessArt posts, below, created to offer a lasting archive to demonstrate how learners accessed the processes and highlight the extraordinary work produced.

Please note that not all was documented to protect the privacy of some of the learners who preferred to remain anonymous.

Many thanks to Sharon, Sally, Vicky, Jeanette, Alice and Elizabeth for their help during the workshops and inviting me to be part of such an inspiring and supportive learning environment - Sheila

## **One:** Casting



Exploring mark making into wet clay,

mould making, mixing and pouring plaster Two: Patterns in Nature, Line and Wire



Using drawing to look at designs and patterns in nature to inspire the creation of wire sculpture

Three: Taking Rubbings and Making Compositions



Recording the surrounding world by taking rubbings

Four: Block Printing



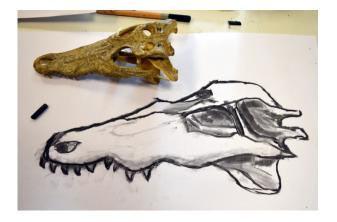
## Learners are introduced to block printing

## Five: Monoprinting




Exploring texture, pattern and mark making through monoprinting

Six: Steps to Observational Drawing



Four steps to enabling observational drawing

Seven: Making Sculpture



Learners explore sculptural principles of form, space and balance

**Eight: Wax Resist and Scraffito** 



Introducing colour with wax resist and scraffito techniques

