Clay Pens

By Tobi Meuwissen

In this resource aimed at children ages 3-5, or those who struggle with dexterity, learners will mould their own pens using clay. This task is a great way to provide a tactile experience, explore mark-making and create something which they can use. This activity would be best run in small supported groups.



	Please log in here to access full content.
Username	
Password	
	Login ⊠ Remember me
	<u>Forgot Password</u>

To access all content, I would like to join as...

An Individual



Creative practitioners, educators, teachers, parents, learners...

From £3.50

An Organisation...



Schools, Colleges, Arts Organisations: Single and Multi-Users From £42

AccessArt is a UK Charity and we believe everyone has the right to be creative. AccessArt provides inspiration to help us all reach our creative potential.

You May Also Like

EYFS Curriculum



fruit pinch pot



how to clay play



Magic Caring Box

EYFS & SEND: Resources & Skills Editable Document

Modroc Plasterboard

You May Also Like...

Session Recording: how to use modroc



How to use modroc



T-Shirt Paintings





You May Also Like...

Transforming Objects



Autumn Floor Textiles



Collecting, Arranging, Drawing



Printing with String





You May Also Like...

Repeat Pattern Printing Roller



Modroc Plasterboard



Imaginary Landscapes





See This Resource Used In Schools...







You May Also Like

Lets start with collage



Insect hotels



Collecting, Drawing

Arranging,

DALER > ROWNEY



You May Also Like...

Finding circles



Shells: Observational and imaginative drawing



Still Life Compositions



Marbled Hole Punch Sketchbook





You May Also Like

folded sketchbook



buying and making sketchbooks



the sketchbook journey



Fruit and Veg Head

DALER > ROWNEY



You May Also Like

egg box gargoyles



abstract face



Plasticine Models & Decorated Plinths



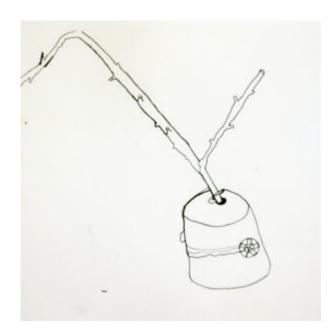
Insect Hotels

You May Also Like

patterns with nature



Continuous Line Drawings of sticks



Making a Mask from Sticks and Tissue Paper



Top Tips for Cardboard Creations

DALER > ROWNEY



See This Resource Used In Schools...





You May Also Like

Creating a book world




World in a matchbox



Insect hotels



Pedagogy in 250 words: Making is hard



Prop Making for Toys



Transforming Objects





You May Also Like

Painting with Poster Paint



Collaging with Wax Crayon Rubbings



Prop making for toys



Repeat Pattern Printing Roller



Painting with Poster Paint

"I really like how this resource provides lots of interesting and exciting ways for poster paint to be used. It combines observational drawing and painting with more abstract pattern providing a breadth of exploration. Giving learners the opportunity to explore the properties of poster paint as well as seeing how it responds to different materials will help to nurture imaginations as well as providing support for the development of basic skillsets." — Rachel, AccessArt

Drawing with Soft Pencils



DALER > ROWNEY

You May Also Like

Shells: Observational and Imaginative


Drawing



All graphite resources



introduction to graphite



Let's Start With... Collage





You May Also Like

imaginary landscapes



Finding Circles

You May Also Like...

Why visual literacy is an important skill



Find out how you can encourage the development of visual literacy skills

Drawing Spiral Snails



Explore spirals found in nature with this mixed media workshop

Drawing Spirals



Explore drawing using whole body
movements

Autumn Floor Textiles



DALER > ROWEY

Prop Making for Toys

DALER > ROWNEY



You May Also Like...

Creating a book world



Pedagogy in 250 words: Making is hard



World in a matchbox



Top tips for cardboard creations



Explorer's Books: Collecting Colour

DALER > ROWNEY



You May Also Like...

T-Shirt Paintings



In this resource aimed at EYFS and SEND groups, learners will have the opportunity to design and wear their own T-shirt

Autumn Floor Textiles



Use a variety of different materials on
calico as well as use new techniques such
as wax resist

Marbled Hole Punch sketchbooks



<u>Create simple and inexpensive sketchbook</u> <u>made up of old paper</u>