# Mural and Workshop Project at Chesterton Community College in Collaboration with Jon Bates from Blight Society

This project started out as getting Blight Society back to Chesterton Community College, Cambridge to do a mural

Life Drawing: Using Tone by Hester Berry

Life Drawing: Understanding Foreshortening by Hester Berry

Life Drawing: Drawing Hands

### and Feet with Hester Berry

Life Drawing: Drawing the Head by Hester Berry

Life Drawing: Capturing Gesture by Hester Berry

### Life Drawing: A Collection of Resources by Hester Berry

How to Run a Life Drawing Class



\_Introducing Hester and providing

an overview of how Hester sets up and facilitates a life class.


#### An Introduction to Life Drawing



\_Getting started with life

drawing and some simple warm-up exercises to help you become familiar with your drawing materials and the life model.

#### Capturing gesture



\_\_Hester provides some helpful advice along with a series of short drawing exercises, that will enable you to identify the essentials of a pose and successfully record the movement and gesture of the life model.

#### Drawing the head



\_\_Drawing faces can be daunting, but Hester explains how you can tackle them successfully using simple and logical steps.

#### drawing hands and feet



\_\_Hands and feet are tricky subjects and often get omitted because the forms seem too complicated to draw. Hester shares a secret shortcut to understanding and drawing these complex forms ...think mittens and socks!

#### **Understanding Foreshortening**



\_When drawing the life model, it can be difficult to process your view of a 3D form into a 2D

representation. Hester explains clearly and concisely how to successfully achieve a foreshortened figure to create the illusion of space in your drawings.

#### **Using Tone**



\_Hester explains how to use tone effectively to give your drawings more definition and an increased sense of volume and suggests ways of using tone when drawing short poses, that will build your confidence and skills.

### Introduction to Life Drawing with Hester Berry

Using Negative Space to Believe What You See ( &

### Scaling Up)


### You May Also Like...

Pathway: 2D Drawing to 3D Making



This is featured in the '2D Drawing to 3D Making' pathway

Talking Points: Lubaina Himid




### Making Drawings using a Lightbox

Quick Clay Figurative Sketches

See This Resource Used In Schools...









You May Also Like...

Pathway: The Art of Display



This is featured in the 'The Art of Display' pathway

talking points: What is a plinth



talking points: Thomas J Price



### Walking Sketchbooks

### How to Run a Life Drawing Class by Hester Berry

### Layered Colour Gestural Drawing

Using colour to help develop gestural drawing skills. <u>Full</u> <u>AccessArt Members Only</u>

### Quentin Blake's Drawings as Inspiration!

3 simple exercises inspired by the drawings of Quentin Blake. Enables children to develop observation skills and explore drawing from life, combined with permission to exaggerate certain aspects of their drawings to help convey intention.

### Drawing Out of Your Comfort

#### Zone

Exploring how we can encourage children to push their work and take a few risks...

### Drawing Portraits: Celebrating Class Success!

Students from AccessArt's Experimental Drawing Class work together to draw a 'Portrait of a Class' and celebrate class of 2013! Full AccessArt Members Only

## Digital Drawing: Using a Tablet, Phone or iPad as a Drawing Tool for Reportage

AccessArt member Jenny Soep shares her experience of drawing on a phone or iPad, and drawing with more traditional drawing media to capture live events.

### 1000 Dogs Project by Kathryn Sjogren

Artist Kathryn Sjogren shares her 1000 Dogs project. Fully illustrated step-by step guide showing how she approaches her paintings. Easily transferable to all ages.

### Drawing Faces: Introducing Chalk and Compressed Charcoal

Create a pile of portrait studies and experiment with working quickly and rhythmically with chalk and compressed charcoal.

Full AccessArt Members Only