Video Enabled Resources: Printmaking

<< Discover video enabled resources exploring
other disciplines<<</pre>

There are lots of different ways of creating prints. Explore the videos below to find a range of inexpensive ways to introduce printmaking to pupils.

Find all printmaking resources on AccessArt <u>here</u>.



Explore Printmaking Videos

screen Printing Hack



<u>This post shares a simple method for</u> <u>screen printing in the classroom without</u> <u>specialist or expensive equipment.</u>


kitchen lithography



<u>In this resource printmaker Scarlett</u> <u>shows you how you can create lithography</u> <u>prints using things found in the</u>

<u>kitchen..</u>

carbon paper mono printing



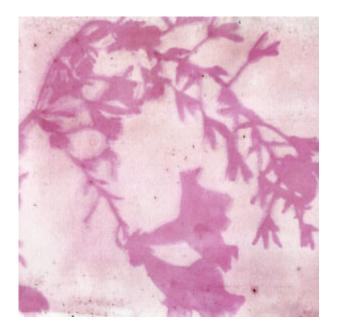
Carbon copy paper is a great material for making simple prints with children, and it was perfect for this session on monoprinting...

Monotype




Explore 5 different ways of creating monotypes in the classroom with this collection of monotype resources.

anthotype printmaking



In this post Genevieve demonstrates how we can create our own Anthotype prints using natural handmade emulsions and sunlight.

printmaking



<u>In this post printmaker Scarlett shows us</u> <u>in depth how she creates prints using</u> <u>Linocut and Lithography.</u>


screen printing t shirts



<u>Screen print your own t-shirts rather</u> <u>than buy them just like our 'Creative</u> <u>Producers'.</u>

EYFS & SEND

Printing with String



In this activity designed for EYFS and SEND groups, learners will have the opportunity to create simple prints using string and poster paint.

Repeat Pattern Print Roller



Design patterns using string, work on a 3D surface and use movement to create prints in this activity aimed at EYFS & SEND.

<< Discover video enabled resources exploring
other disciplines<<</pre>