Year 3 & 4 Making Club: Articulated Beasts


By **Sheila Ceccarelli**

Articulated Beasts



Articulated Beast & 'HP Sauce at D&T and Making Club

During the first two sessions at D&T and Making Club, I introduced children to the use of pliers and the manipulation of wire whilst working on a set brief 'to make an articulated beast'.



Year three pupil uses pliers and wire to make moving parts at D&T and Making Club

	Please	log	in	here	to	access	full	content.
Username								
Password								

Login ⋈ Remember me
<u>Forgot Password</u>

To access all content, I would like to join as...

An Individual



Creative practitioners, educators, teachers, parents, learners...

From £3.50

An Organisation...



Schools, Colleges, Arts Organisations: Single and Multi-Users From £42

AccessArt is a UK Charity and we believe everyone has the right to be creative. AccessArt provides inspiration to help us all reach our creative potential.

You May Also Like...

Pathway: Making Animated Drawings




This is featured in the 'Making Animated Drawings' pathway


Talking points: Making drawings move



Talking Points: paper cut puppets



Talking Points: Lauren child



Talking Points: Lotte reiniger

